

269,703 KG COLLECTED

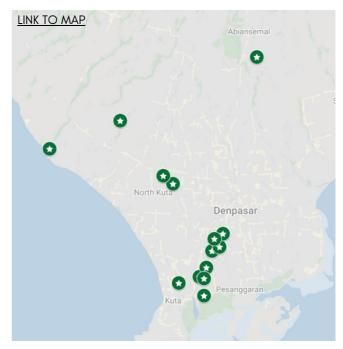
MAY 2021 - DECEMBER 2022

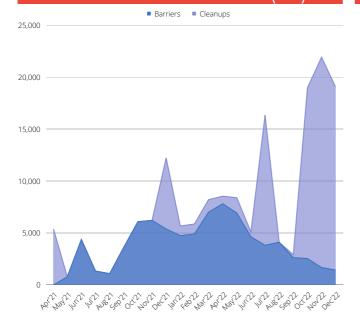
| Number of Barriers | 14 | Progress Update | 99.9% |
|--|---------|--|--------|
| Plastics Collected via trash barriers (kg) | 85,624 | Organics Collected via trash barriers (kg) | 11,070 |
| Plastics Collected via cleanups (kg) | 184,080 | Average Catch of Plastics per day (kg) | 15 |

SUMMARY UPDATE

By year end we have met 99.9% of our goal of removing 270,000 kg of plastic from Bali's rivers. This quarter we have conducted 62 cleanups where we collected 54,382 kg of plastics. These cleanups consisted of a mix of beach cleanups, mangrove cleanups, many river cleanups along with the cleanup of large open dumps located by river banks.

We look forward to starting our third year of collaboration to collect an additional 135,000 kg by December 2023. To achieve this goal, we will continue to clean the Princess Traveller barriers and to organize additional community cleanups.





CLEANUPS

| | # of Cleanups | Total Collected (kg) |
|-----------|---------------|----------------------|
| January | 3 | 919 |
| February | 2 | 955 |
| March | 9 | 1,196 |
| April | 9 | 728 |
| May | 10 | 1,475 |
| June | 3 | 455 |
| July | 13 | 12540 |
| August | 0 | 0 |
| September | 3 | 232 |
| October | 18 | 16,446 |
| November | 19 | 20,261 |
| December | 25 | 17,676 |
| Total | 114 | 72,881 |
















Page 2

PRI001: TUKAD MATI

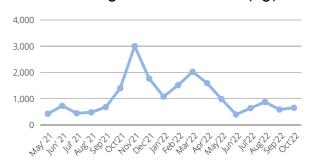


| Last Big Catch: | 196kg of | plastic (| 10/0 | 1/2022) |
|-----------------|----------|-----------|------|---------|
| | | | | |

| | Non-Organic | Organic |
|-----------------------------------|-------------|---------|
| Collected this quarter (kg) | 1,235 | 0 |
| Collected since installation (kg) | 19,280 | 5,285 |

| Days in Operation | Taken out |
|--|-----------|
| # of Elements | 9 |
| Average Non-Organic collected per day (kg) | 47 |

Total non-organics collected (kg)



PRI002: TUKAD BADUNG



Last Big Catch: 623 kg of plastic (30/10/2021)

| | Non-Organic | Organic |
|-----------------------------------|-------------|---------|
| Collected in quarter (kg) | - | - |
| Collected since installation (kg) | 10,794 | 3,608 |

| Days in Operation | Taken out |
|--|-----------|
| # of Elements | 12 |
| Average Non-Organic collected per day (kg) | - |



PRI004: PEMOGAN



Last Big Catch: 40 kg of plastic (21/05/2022)

| | Non-Organic | Organic |
|-----------------------------------|-------------|---------|
| Collected this quarter (kg) | 0 | 0 |
| Collected since installation (kg) | 3,313 | 295 |

| Days in Operation | Taken out |
|--|-----------|
| # of Elements | 6 |
| Average Non-Organic collected per day (kg) | 12 |

Total non-organics collected (kg)



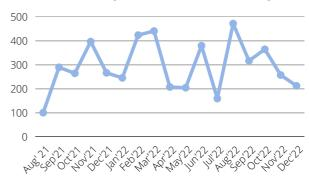
PRI005: KESAMBI



Biggest Quarterly Catch: 154 kg of plastic (08/03/2022)

| | Non-Organic | Organic |
|-----------------------------------|-------------|---------|
| Collected this quarter (kg) | 833 | 0 |
| Collected since installation (kg) | 5,014 | 1,044 |

| Days in Operation | 505 |
|--|-----|
| # of Elements | 8 |
| Average Non-Organic collected per day (kg) | 14 |



PRI006: SEMPIDI



Last Big Catch: 37 kg of plastic (13/04/2022)

| | Non-Organic | Organic |
|-----------------------------------|-------------|---------|
| Collected this quarter (kg) | 59 | 0 |
| Collected since installation (kg) | 1,102 | 222 |

| Days in Operation | Taken out |
|--|-----------|
| # of Elements | 4 |
| Average Non-Organic collected per day (kg) | 5 |

Total non-organics collected (kg)



PRI007: PEDUNGAN 1



Biggest Quarterly Catch: 44 kg of plastic (12/09/2022)

| | Non-Organic | Organic |
|-----------------------------------|-------------|---------|
| Collected this quarter (kg) | 481 | 0 |
| Collected since installation (kg) | 13,996 | 277 |

| Days in Operation | Taken out |
|--|-----------|
| # of Elements | 4 |
| Average Non-Organic collected per day (kg) | 52 |



PRI008: PEDUNGAN 2

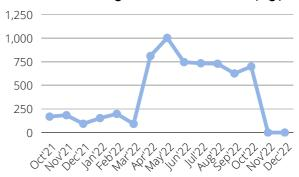


Biggest Quarterly Catch: 152 kg of plastic (28/10/2022)

| | Non-Organic | Organic |
|-----------------------------------|-------------|---------|
| Collected this quarter (kg) | 1,325 | 0 |
| Collected since installation (kg) | 6,237 | 86 |

| Days in Operation | 452 |
|--|-----|
| # of Elements | 3 |
| Average Non-Organic collected per day (kg) | 12 |

Total non-organics collected (kg)



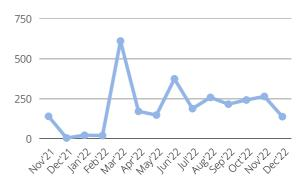
PRI009: PENGUBENGAN



Biggest Quarterly Catch: 33 kg of plastic (10/04/2022)

| | Non-Organic | Organic |
|-----------------------------------|-------------|---------|
| Collected this quarter (kg) | 860 | 0 |
| Collected since installation (kg) | 2,791 | 5 |

| Days in Operation | 423 |
|--|-----|
| # of Elements | 6 |
| Average Non-Organic collected per day (kg) | 11 |



PRI010: PEMOGAN KAJA

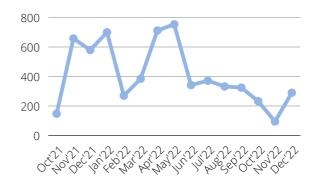


Biggest Quarterly Catch: 47 kg of plastic (22/10/2022)

| | Non-Organic | Organic |
|-----------------------------------|-------------|---------|
| Collected this quarter (kg) | 944 | 0 |
| Collected since installation (kg) | 6,196 | 70 |

| Days in Operation | 445 |
|--|-----|
| # of Elements | 4 |
| Average Non-Organic collected per day (kg) | 23 |

Total non-organics collected (kg)



PRI011: KANCIL



Biggest Quarterly Catch: 52 kg of plastic (14/11/2022)

| | Non-Organic | Organic |
|-----------------------------------|-------------|---------|
| Collected this quarter (kg) | 1,067 | 0 |
| Collected since installation (kg) | 3,372 | 5 |

| Days in Operation | 311 |
|--|-----|
| # of Elements | 12 |
| Average Non-Organic collected per day (kg) | 24 |



PRI012: FAHREZA



Biggest Quarterly Catch: 83 kg of plastic (16/12/2022)

| | Non-Organic | Organic |
|-----------------------------------|-------------|---------|
| Collected this quarter (kg) | 1,384 | 0 |
| Collected since installation (kg) | 5,242 | 0 |

| Days in Operation | 300 |
|--|-----|
| # of Elements | 5 |
| Average Non-Organic collected per day (kg) | 33 |

Total non-organics collected (kg)



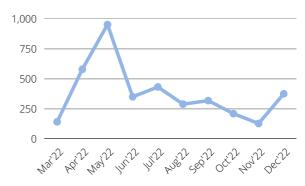
PRI013: DEWI UMA



Biggest Quarterly Catch: 77 kg of plastic (16/12/2022)

| | Non-Organic | Organic |
|-----------------------------------|-------------|---------|
| Collected this quarter (kg) | 1,028 | 0 |
| Collected since installation (kg) | 3,764 | 0 |

| Days in Operation | 300 |
|--|-----|
| # of Elements | 5 |
| Average Non-Organic collected per day (kg) | 22 |



PRI014: MANGROVE 3

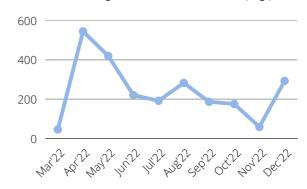


Biggest Quarterly Catch: 56 kg of plastic (29/10/2022)

| | Non-Organic | Organic |
|-----------------------------------|-------------|---------|
| Collected this quarter (kg) | 715 | 0 |
| Collected since installation (kg) | 2,421 | 0 |

| Days in Operation | 280 |
|--|-----|
| # of Elements | 4 |
| Average Non-Organic collected per day (kg) | 15 |

Total non-organics collected (kg)



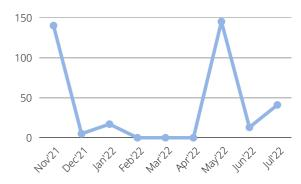
PRI015: PEDUNGAN 3



Last Big Catch: 68 kg of plastic (09/05/2022)

| | Non-Organic | Organic |
|-----------------------------------|-------------|---------|
| Collected this quarter (kg) | 0 | 0 |
| Collected since installation (kg) | 360 | 0 |

| Days in Operation | Taken out |
|--|-----------|
| # of Elements | 4 |
| Average Non-Organic collected per day (kg) | 1 |



PRI016: SEMPIDI 2



Biggest Quarterly Catch: 33 kg of plastic (24/05/2022)

| | Non-Organic | Organic |
|-----------------------------------|-------------|---------|
| Collected this quarter (kg) | 30 | 0 |
| Collected since installation (kg) | 1,667 | 121 |

| Days in Operation | 433 |
|--|-----|
| # of Elements | 4 |
| Average Non-Organic collected per day (kg) | 7 |

Total non-organics collected (kg)



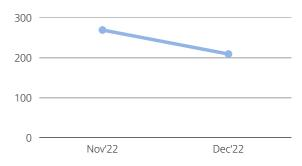
PRI017: DELMAR



Last Big Catch: 72 kg of plastic (09/12/2022)

| | Non-Organic | Organic |
|-----------------------------------|-------------|---------|
| Collected this quarter (kg) | 478 | 0 |
| Collected since installation (kg) | 478 | 0 |

| Days in Operation | 54 |
|--|----|
| # of Elements | 18 |
| Average Non-Organic collected per day (kg) | 23 |



We sincerely thank you for helping us keep our rivers clean

Yayasan Sungai Watch Indonesia www.sungai.watch kelly@sungaiwatch.com gary@sungaiwatch.com sam@sungaiwatch.com